



### WFD Monthly Report - February Meeting 2024

### **Public Education / PR:**

- Station 272 Tour: Trail Life Group

### Additional:

- Annual service of Zoll monitors completed
- Chief Lanham attended 3-day UAS/Drone Course
- Gear / Uniform Inspections completed by all members; any deficiency or repair needed is being addressed

### Inspection / Prevention:

	<u>2024</u>	<u>2024</u>	<u>2023</u>	<u>2023</u>
	<u>Month</u>	YTD	<u>Month</u>	YTD
Annual Inspections	50	50	48	48
Re-Inspections	1	1	0	0
New Bldg. Inspections	31	31	6	6
C of O Inspections	2	2	3	3
Plan Reviews	2	2	8	8
Alarm / Sprinkler Tests	2	2	1	1





### **Fire Training:**

Total Hours: 1773

Company training hours - 902

Officer training hours - 110

Driver training hours - 5

Hazmat training hours – 127

All WFD members have been certified/recertified in Ice Rescue for the next 2 years:

- All WFD personnel participated in a total of 212 hours of instruction and scenarios.
- The certification process required all members to participate in an active rescue scenario.
- This training took place over three days at Boones Pond.
- The pond had frozen over and a hole was cut to simulate a victim falling through the ice.
- Each member made the rescue of a victim in the water.
- After instruction and practical skills, all members of the department were issued and passed the Ice Rescue test.
- All members are now proficient with ice rescue and certified by Dive Rescue International.

Office: 317-732-4600 / 6800 South Indianapolis Road, Whitestown, Indiana, 46075

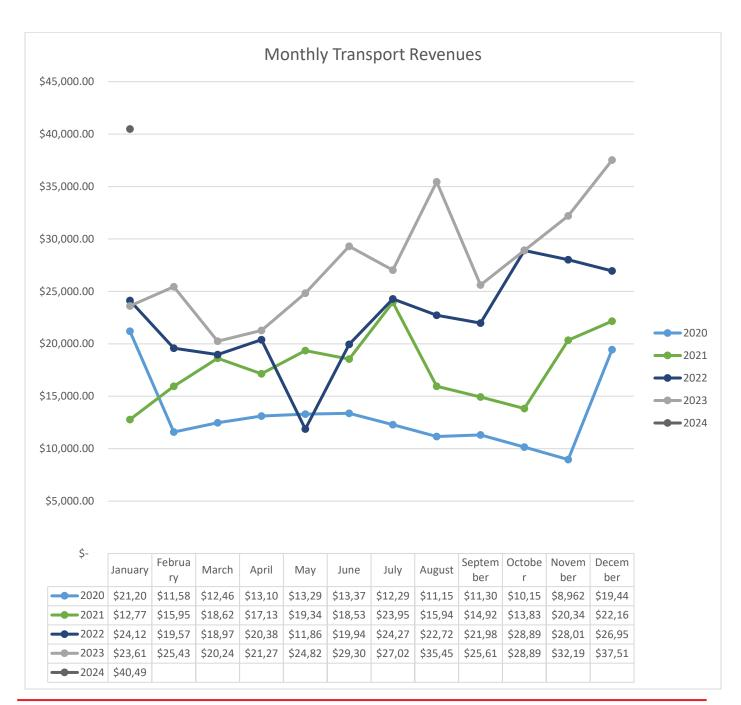




### **EMS Billing Report:**


January MTD Revenue: \$40,493.77

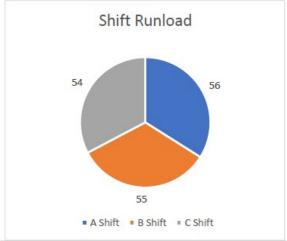
YTD Revenue: \$40,493.77 / (2023 YTD: \$23,613.68; 71.48%)

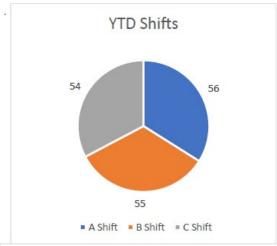


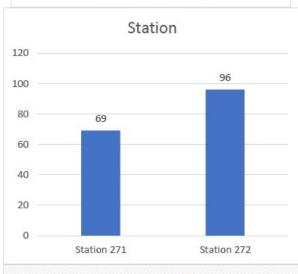


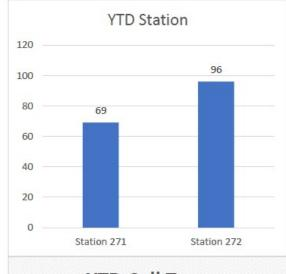


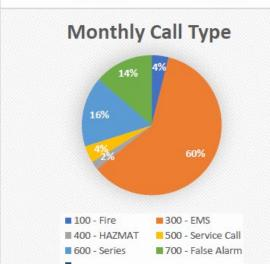


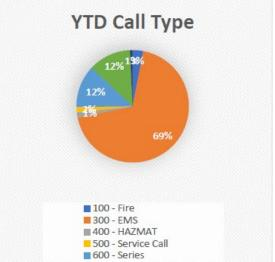








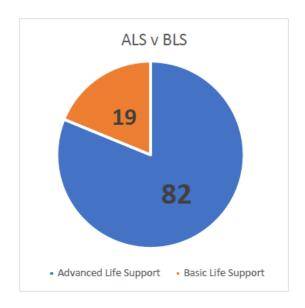




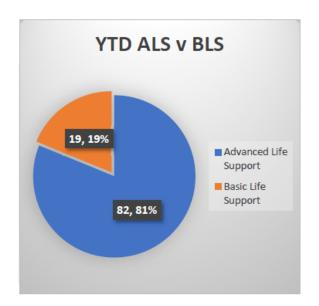


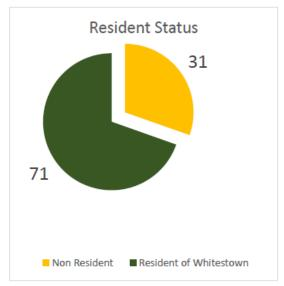


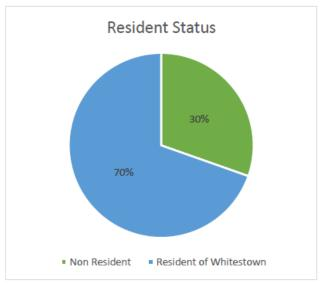
# **EMS Previous Month**

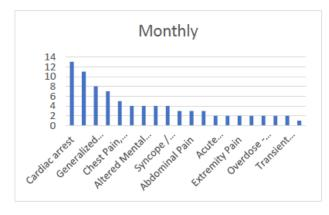


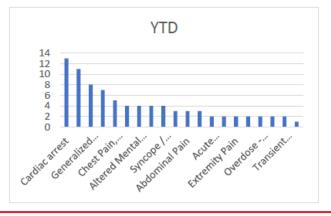
## **EMS Year To Date**











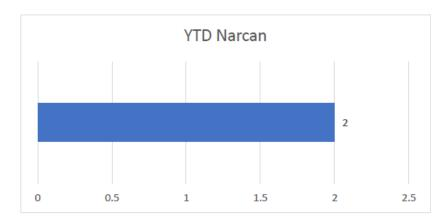






LFD	13
ZFD	9
Perry Twp	2
Center	0

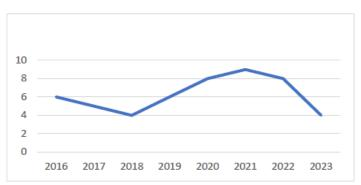
# Township 2 EMS & 1 Public Service



# 2016 6 2017 5 2018 4 2019 6 2020 8 2021 9 2022 8

4

2023

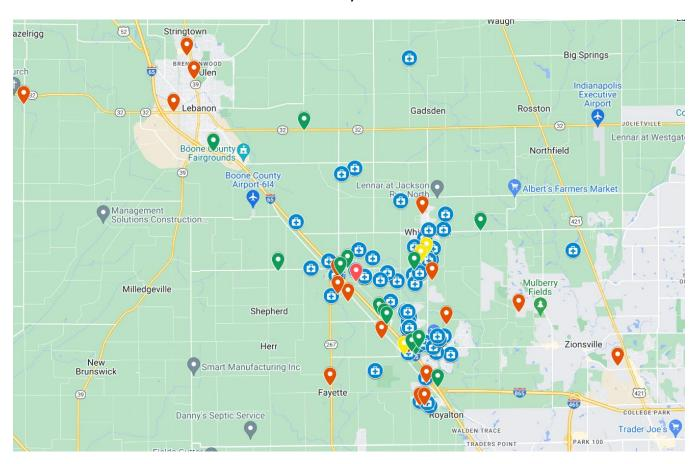


# Run difference from 2023 / 62 Runs, 60% Increase





# January 2024



Red: Fire Response

Blue: EMS Response

Green: Vehicle Accident

Yellow: Public Assist